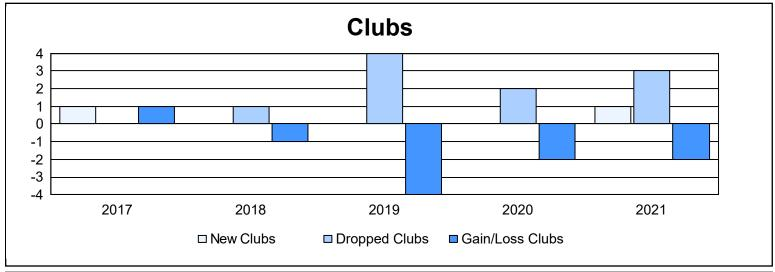
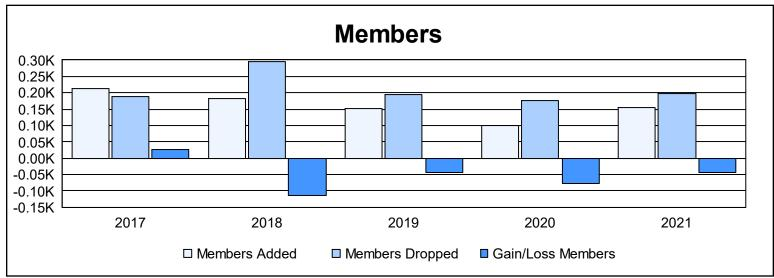
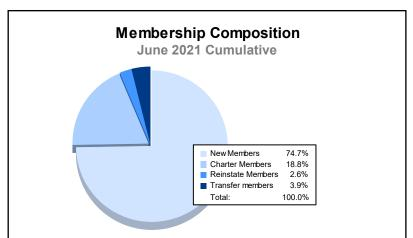
District 13 OH6 As of June 2021 Cumulative

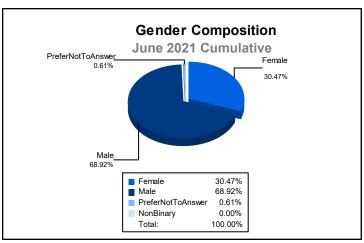
Year	New Clubs	Dropped Clubs	Gain/ Loss Clubs	New Members	Charter Members	Reinstate Members	Transfer Members	Total Member Added	Total Members Dropped	Gain/ Loss Members
2016-2017	1	0	1	175	22	8	9	214	187	27
2017-2018	0	1	-1	148	7	7	19	181	296	-115
2018-2019	0	4	-4	128	0	13	11	152	195	-43
2019-2020	0	2	-2	88	0	7	5	100	176	-76
2020-2021	1	3	-2	115	29	4	6	154	197	-43
Average	0	2	-2	131	12	8	10	160	210	-50





MBR0065 Page 1 of 2 5/10/2022 2:55:40AM





MBR0065 Page 2 of 2 5/10/2022 2:55:40AM